# FS-RMDIRT Insert compatible with Rallyman: DIRT<sup>®</sup>, including the Rx, R4, R5, Co-Pilot Pack, Climb, and 110% expansions

# Assembly Instructions

The package contains 6 sheets: two double and two single sheets.

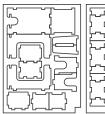
After assembly the trays are put in up to three layers in the original game box.

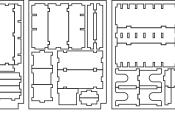
Ordinary PVA glue is required when assembling each tray.

Please make sure you dry-assemble each tray correctly before gluing it together.

Important: FS-RMDIRT includes two separate card tuck boxes for storing the hexagon track tiles, which don't fit into the game box with the insert. Please check our website for details of how to assemble the tuck boxes.

#### Sheet A1, A2 Sheet B1, B2 Sheet C

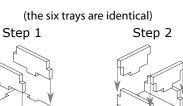




Sheet D

### Tray 1a-1f Sheet B1, B2




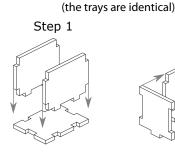


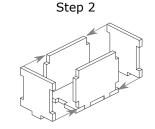


Finished tray

Tray 2a, 2b





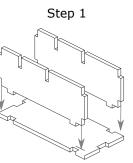


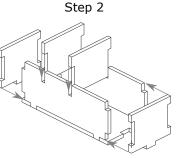


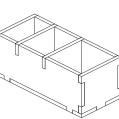
Finished tray



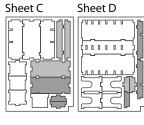


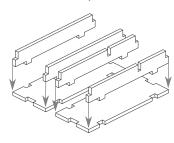




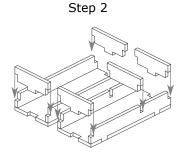


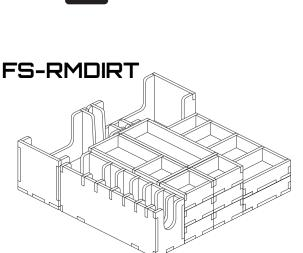
Tray 4a, 4b Sheet C





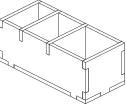
Step 1



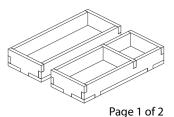


Folded Space

Finished tray

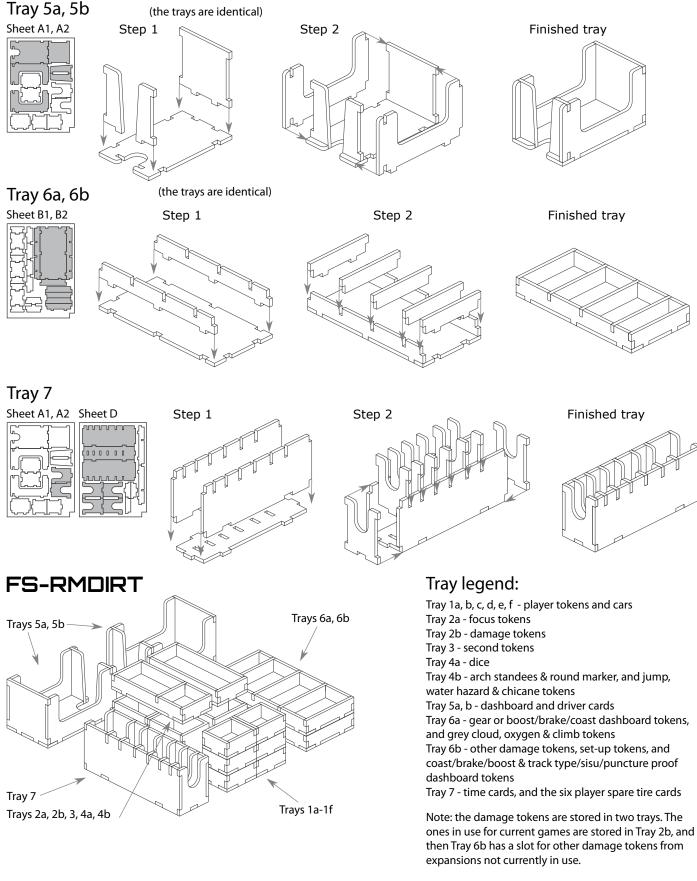






### FS-RMDIRT Insert compatible with Rallyman: DIRT<sup>®</sup>, including the Rx, R4, R5, Co-Pilot Pack, Climb, and 110% expansions





Please check www.foldedspace.com for photos of this insert in use.